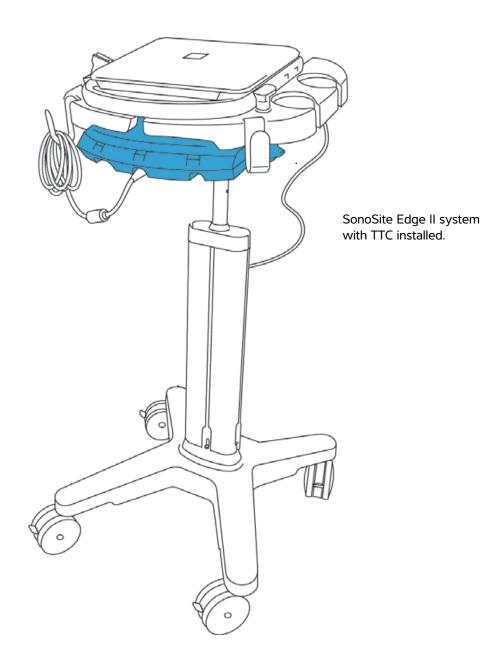
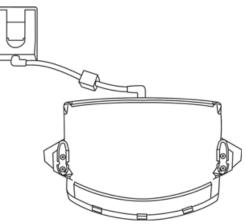
# **Triple Transducer Connect (TTC) Assembly Instructions**



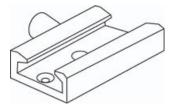


# Unpacking the box

Triple Transducer Connect (1)



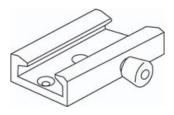
Left-side mounting bracket (1)



Allen-head screw (4)



Right-side mounting bracket (1)

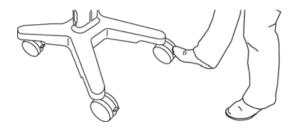


Allen-head wrench (1)

# Preparing the stand

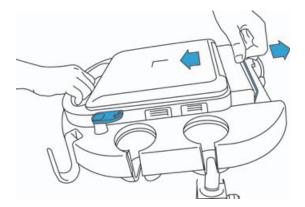
### STEP 1

To lock the stand, press down the lever on two or more wheels.



# STEP 2

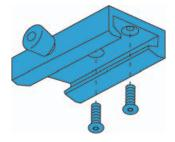
Unlock the system latches. Disconnect the transducer, mini-dock, and any other cables from the ultrasound system, and then remove the system from the stand.



# Attaching the TTC brackets to the stand head

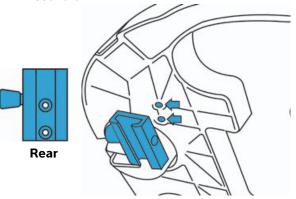


Insert the screws into the brackets.



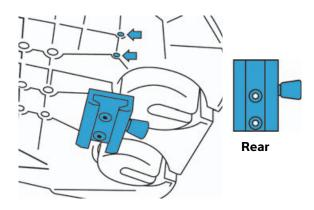
# STEP 4

Using the Allen wrench, attach the left-side mounting bracket to the underside of the stand head. Make sure the latch points outward.



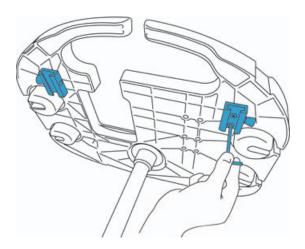
# STEP 5

Using the Allen wrench, attach the rightside mounting bracket to the underside of the stand head. Make sure the latch points outward.



#### STEP 6

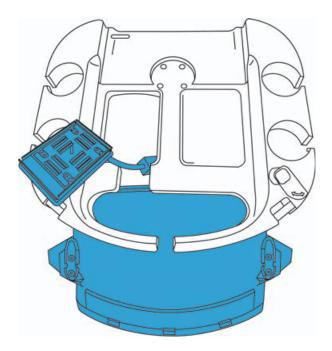
Tighten the bracket screws.



# **Inserting the TTC**

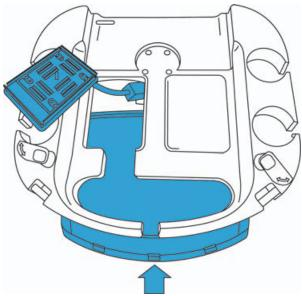
STEP 7

Insert TTC connector through the bottom of the stand head.



#### **STEP 8**

Slide the TTC into the mounting brackets, and then push to engage the latches on both mounting brackets.



# Connecting the TTC to the ultrasound system

Caution

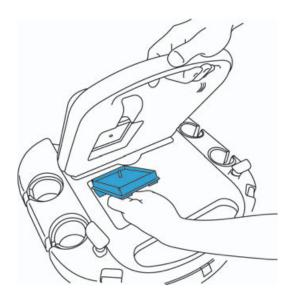
To avoid damaging the system, use only peripherals recommended by FUJIFILM SonoSite with the ultrasound system.

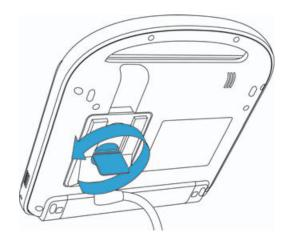
STEP 9



Insert the TTC connector into the ultrasound system.

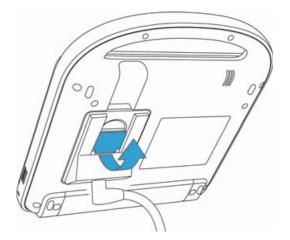
Rotate the latch counterclockwise.





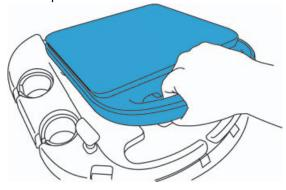
### **STEP 11**

Flip the latch handle up, securing the connector to the ultrasound system.



# **STEP 12**

Lower the ultrasound system into the stand head, and lock it in place using the system latches. Reconnect the mini-dock and any cables that were removed in Step 2.



#### Caution

Federal (United States) law restricts this device to sale by or on the order of a physician.

SonoSite Edge, SonoSite, and the SonoSite logo are trademarks or registered trademarks of FUJIFILM SonoSite, Inc. in various jurisdictions. Value from Innovation is a trademark of FUJIFILM Holdings America Corporation.

All other trademarks are the property of their respective owners.

Published March 2017

Copyright © 2017 FUJIFILM SonoSite, Inc. All rights reserved.

Manufacturer	EC Authorized Representative	Australia Spons
FUJIFILM SonoSite, Inc.	Emergo Europe	FUJIFILM SonoSi Australasia Pty Lt
21919 30th Drive SE	Molenstraat 15	
Bothell, WA 98021 USA	2513 BH, The Hague	114 Old Pittwate
T: 1-888-482-9449 or 1- 425-951-1200	The Netherlands	BROOKVALE, NS
		Australia

F: 1-425-951-1201

#### sor

Site Ltd er Road SW, 2100 CE

